

JUNE 2016

PACIFIC PEOPLES IN NEW ZEALAND



Understanding who we are



INFOGRAPHIC HIGHLIGHTS



1/3

of the Pacific population are Pacific children. By 2038, 20% of all children in New Zealand are estimated to be Pacific children.





lowest

median personal income compared to other main ethnic groups.

Pacific peoples' share of the New Zealand population

POPULATION

The Pacific peoples' ethnic group is the 4th largest major ethnic group in New Zealand.

7.4%

of the New Zealand population identified with one or more Pacific ethnic groups in 2013.

ETHNICITY

There are distinct Pacific ethnic groups.

The eight largest Pacific ethnic groups in New Zealand are:

| 49% Samoan | 21% Cook Islands Māori |
|-------------|----------------------------------|
| | |
| 20% Tongan | 8% Niuean |
| | |
| 5% Fijian | 2% Tokelauan |
| | |
| 1% Tuvaluan | 0.7% Kiribati |

9%

of Pacific peoples identified with more than one Pacific ethnicity.

32%

of Pacific peoples also identified with ethnicities outside the Pacific group.


AGE

The majority of Pacific peoples in New Zealand are aged under 25 years.



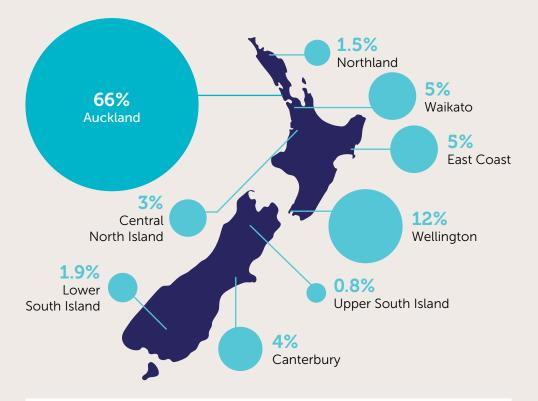
POPULATION GROWTH

The rate of growth for the Pacific population has slowed.



LOCATION

Most Pacific peoples live in Auckland.



RELIGION

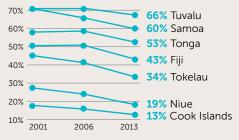
More Pacific peoples are Christian.

7 out of 10

Pacific peoples are affiliated with one or more Christian religions.

LANGUAGE

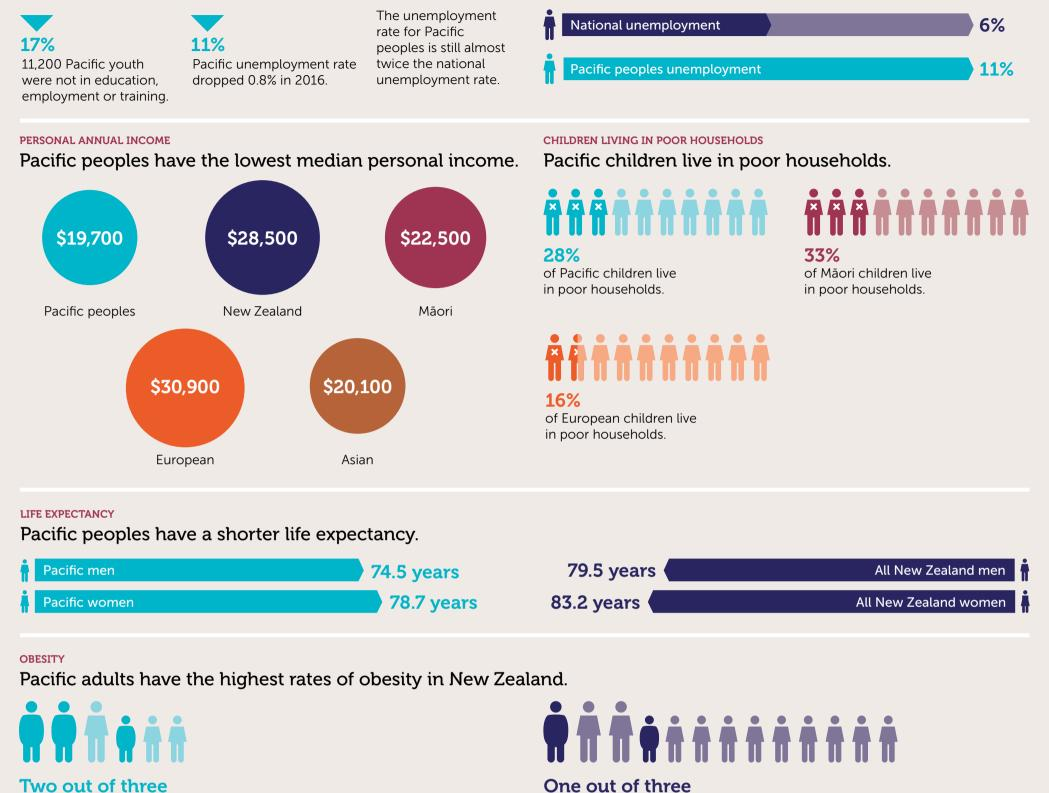
Fluent Pacific language speakers are decreasing.



Pacific peoples' share of the New Zealand population

UNEMPLOYMENT

Pacific peoples' unemployment rate is dropping.



Pacific adults are classified as obese, with almost one in three obese children.

HOUSEHOLD CROWDING

Household crowding leads to hospital admissions.



45%

of Pacific children (0–16 years) are exposed to household crowding

SMOKING

One quarter of Pacific adults are smokers.

New Zealand adults are obese, with just over one in ten obese children.

25%

of Pacific adults are smokers.



17% of Māori children are exposed to household crowding.



COMPLETION OF QUALIFICATION

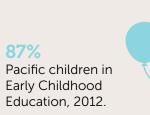
Pacific NCEA Level 2 qualification completion continues to increase at a faster rate.



Proportion of learners leaving school with NCEA Level 2 or above between 2009 and 2014.

EARLY CHILDHOOD EDUCATION

Pacific learners participating in Early Childhood Education has increased.



91% Pacific children in Early Childhood Education, 2015.



Our future

Investing in the success of Pacific peoples has significant benefits for all New Zealanders – both economically and in social wellbeing.

In 20 years, one in five New Zealand children will be Pacific, and one in eight workers under 39 will be Pacific.

One in eight workers under 39 will be Pacific One in five children will be Pacific

FUTURE PROJECTIONS

The Pacific population in New Zealand is projected to make up 11% of the total population by 2038.

The Pacific population will continue to have a much younger age structure than the total New Zealand population due to higher Pacific birth rates.



13% Pacific children in 2013



Nearly 20% Pacific children in 2038



REFERENCES

Ministry of Education; Ministry of Pacific Peoples; NZ Health Survey 2014/15; NZ Population Census 2013.

For enquiries contact: Pasefika_Proud@msd.govt.nz