

#### **JUNE 2016**

PACIFIC PEOPLES IN NEW ZEALAND



# Understanding family violence



#### INFOGRAPHIC HIGHLIGHTS



PACIFIC PEOPLES ARE:

**2**X as likely to be an offender who has committed a serious crime against a family member.



PACIFIC STUDENTS ARE:

**3X** as likely as New Zealand European students to report witnessing adults hit children in their homes.



PACIFIC CHILDREN ARE:

**OX** more likely to die from child abuse or neglect.

# Some factors when thinking about family violence

#### **RESILIENCE FACTORS**

Achievement of Pacific 18 year old students has increased.



**75%** of Pacific 18 year olds are now achieving NCEA Level 2 or equivalent qualification.

#### RELIGION

More Pacific peoples are Christian.

# <u>ÅÅÅÅÅÅÅÅÅÅÅ</u>

## 73%

of Pacific peoples affiliated with one or more Christian religions in 2013 compared with

**44%** of the total New Zealand population.

#### **RISK FACTORS**

MEDIAN PERSONAL ANNUAL INCOME Pacific peoples have the lowest personal income.



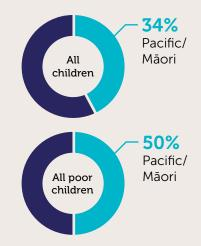
#### YOUNG MOTHERS

Almost one third of Pacific women aged 20–24 years are mothers.



**53%** of Pacific mothers aged 20–24 years are sole parents.

## POOR CHILDREN Pacific children are over-represented among poor children in New Zealand.



### HAZARDOUS DRINKING

Pacific adults are less likely to drink alcohol but those who do drink are more likely to be hazardous drinkers.

# **5**2%

of male Pacific drinkers are hazardous drinkers.

## YOUTHFUL POPULATION Pacific peoples in New Zealand are a youthful population.



## PSYCHOLOGICAL DISTRESS Pacific adults are more likely to be anxious or depressed.

**2**x



more likely to experience high levels of psychological distress indicating a high probability of an anxiety or depressive disorder.

CHILD PHYSICAL PUNISHMENT Pacific children are two times as likely to be physically punished.



# **Understanding Pacific family violence**

#### YOUTH SURVEY

Pacific students reported much greater exposure to violence than New Zealand European students.



Pacific students were three times as likely as New Zealand European students to report witnessing adults hit children in their homes.



three and a half times as likely to report witnessing adults hitting other adults in their home.



Pacific students were also twice as likely to report having experienced sexual abuse or coercion than their New Zealand European counterparts.

#### CRIME AND SAFETY SURVEY

Pacific peoples were more likely than the New Zealand average to have been victims of crime.



Pacific peoples are no more likely to be a victim of a violent interpersonal offence by an intimate partner.



The prevalence of intimate partner violence has fallen among Pacific peoples.



Pacific peoples are more likely to experience one or more coercive and controlling behaviours from a current partner.

#### DEATHS

Almost a third of all family violence deaths in New Zealand are children as a result of abuse and neglect.



Half of all homicides in New Zealand are family related.



are child abuse and neglect deaths.



who died from abuse and neglect between 2009 and 2012 are Pacific children.

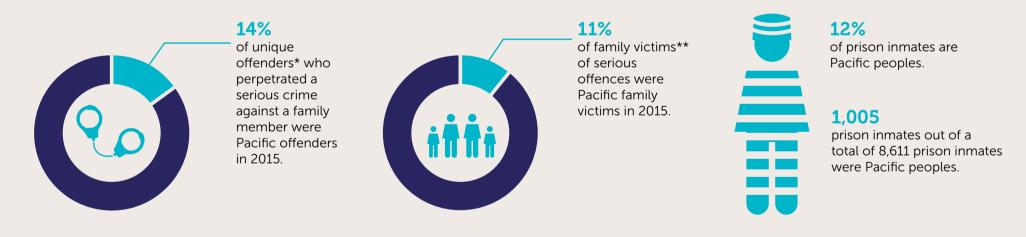
#### HOSPITALISATION

Pacific children have high rates of hospitalisation due to assault, neglect and maltreatment.



VICTIMS AND OFFENDERS

Pacific peoples' experience in the justice system.



CHILD YOUTH AND FAMILY

Pacific children require services of Child Youth and Family.

#### FURTHER ACTION **RESPONSE (FAR)**

of total children

who require FAR

10%

5,633

Pacific children

SUBSTANTIATED ABUSE

PHYSICAL ABUSE

SEXUAL ABUSE

of total children

abuse findings

with sexual

NEGLECT

11%

findings

of total children

with neglect

#### **EMOTIONAL ABUSE**

12%

of total children with emotional abuse findings



1.129 Pacific children

17% of total children who have substantiated abuse findings

2,239

Pacific children

## 18%

of total children with physical abuse findings

556 Pacific children

9%

Pacific children

443 Pacific children

\*The unique offender population is the measure that counts individual offenders once in a given 12 month reference period regardless of how many times they may have been dealt with by Police.

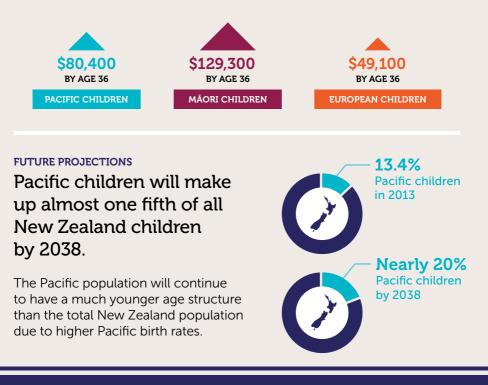
\*\*The unique victim population is the measure that counts a person/organisation once in a given 12 month reference period for each offence group in which they are recorded as being a victim of an offence, regardless of how many times they may have been victimised.



# Why take action now?

Knowing who is at risk of poor outcomes later in life will help us know where we need to target our efforts and investment.

Recent analysis undertaken by Treasury to understand children who are at risk of poor outcomes and the costs (CYF, benefit and Corrections costs) associated with those outcomes showed that total costs of Pacific children in the cohort before age 36 were estimated as averaging \$80,400.





#### REFERENCES

CYF Statistics; NZCASS 2014; NZ Health Survey 2014/15; NZ Population Census 2013; Pacific Youth 2012; Police Offenders and Apprehensions data; Police Statistics; The Treasury; Young mothers in the workforce 1994–2014.

For enquiries contact: Pasefika\_Proud@msd.govt.nz